# Literacy: Reading and Writing

- Recap Set 1 single letter sounds and set 1 'special friends.'
- Learn Set 2 sounds

ay

or

air

- Read red words (red/green level)
- Recap and practice the correct letter formation
- Write CVC words using their 'Fred Fingers.'
- Independently use a sound mat to help them identify which sounds they need to spell a word.
- Write phonetically decodable words, phrases, captions and sentences

oy

Chicker

Trowin

00

, ir

Understanding the World

Launceston. Looking for map symbols.

Follow a simple map of school grounds.

RE – Why is Easter special for Christians?

My town – map work. Features on map of

Draw own simple maps (for example to find

OW

ou

#### **Communication and Language**

- Describe events in some detail
- Use talk to help workout problems and organize thinking and activities
- Explain how things work and why they • might happen
- Continue to widen vocabulary during 'Talk Through Stories'

Spring 2 Ready, steady....grow! Can we grow a plant? What is a life

cycle? How many minibeast can you find and name?

Enrichments: Care home visits, library visit.

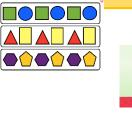
- Identify and moderate their own feelings socially and emotionally
- Show resilience and perseverance in the face of challenge
- Understand how our bodies change from a baby to an adult

## Physical Development

- Further develop and refine a range of ball skills, including; throwing, catching, kicking, passing, batting and aiming.
- Develop confidence, competence, precision and accuracy when engaging in activities that involve a ball.

#### Maths

- Continue to consolidate their understanding of • cardinality, working with larger numbers within 10.
- Become more familiar with the counting pattern • beyond 20.
- Compare numbers
- Begin to explore the composition of numbers within 10.
- Explore symmetrical patterns •
- Explore the composition of odd and even number and begin to link even numbers to doubles.
- Identify and continue a pattern
- Recognise and describe the features of 2D and 3D shapes





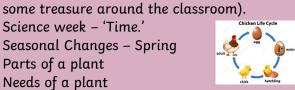
# **Expressive Arts and Design**

Print – 3D shapes

00

- Observational drawings
- Focus Artist Emily Stackhouse (observational drawing of plants)
- Junk model flanges and hinges
- Outdoor performance stage addition of • percussion instruments
- Signing nursery rhymes





Needs of a plant Life cycles: human, frog, chick and butterfly

Seasonal Changes – Spring

Science week - 'Time.'

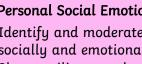
Parts of a plant

Minibeast

•

•

Use Beebots - moving from A to B





Personal Social Emotional Development